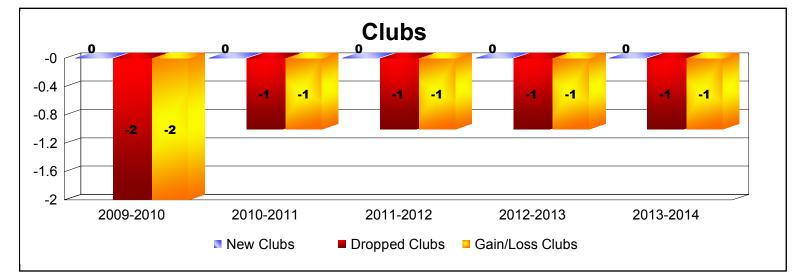
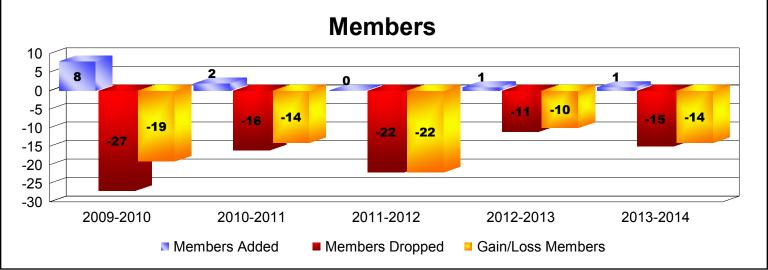

## **Disbanded Districts**

Year	New Clubs	Dropped Clubs	Gain/ Loss Clubs	New Members	Charter Members	Reinstate Members	Transfer Members	Total Member Added	Total Members Dropped	Gain/ Loss Members
2009-2010	0	-2	-2	4	0	0	4	8	-27	-19
2010-2011	0	-1	-1	2	0	0	0	2	-16	-14
2011-2012	0	-1	-1	0	0	0	0	0	-22	-22
2012-2013	0	-1	-1	1	0	0	0	1	-11	-10
2013-2014	0	-1	-1	0	0	1	0	1	-15	-14
Average	0	-1	-1	1	0	0	1	2	-18	-16







MBR0065